



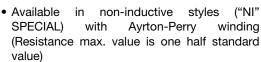
Vishay Huntington

Wirewound Resistors, Precision Power, Surface Mount



FEATURES

- All welded construction
- Molded encapsulation
- · Wraparound terminations
- Excellent stability at different environmental conditions
- High power ratings (up to 4 W)







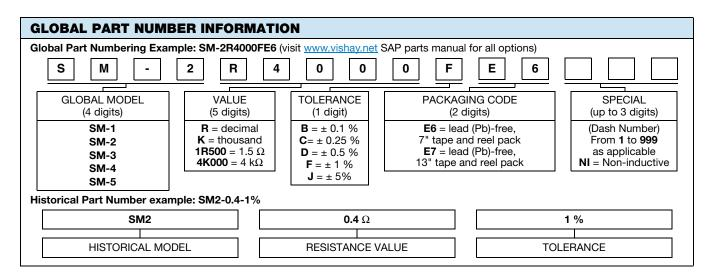
RoHS COMPLIANT HALOGEN

FREE GREEN (5-2008)

 Material categorization: for definitions of compliance please see <u>www.vishay.com/doc?99912</u>

STANDARD ELECTRICAL SPECIFICATIONS						
GLOBAL MODEL	HISTORICAL MODEL	POWER RATING P70 °C W	RESISTANCE RANGE Ω	TOLERANCE ± %	WEIGHT (TYPICAL) g/1000 PIECES	
SM-1	SM1	0.5	0.1 to 400	0.1, 0.25, 0.5, 1, 5	45	
SM-2	SM2	1	0.1 to 3K	0.1, 0.25, 0.5, 1, 5	230	
SM-3	SM3	3	0.1 to 25K	0.1, 0.25, 0.5, 1, 5	1360	
SM-4	SM4	2	0.1 to 15K	0.1, 0.25, 0.5, 1, 5	680	
SM-5	SM5	4	0.1 to 50K	0.1, 0.25, 0.5, 1, 5	2040	

TECHNICAL SPECIFICATIONS					
PARAMETER UNIT SM RESISTOR CHARACTERIS		SM RESISTOR CHARACTERISTICS			
Temperature Coefficient	ppm/°C	\pm 20 > 10 $\Omega,$ \pm 50 1 Ω to 10 $\Omega,$ contact factory for 0.99 Ω and below			
Dielectric Withstanding Voltage	V _{AC}	1000			
Operating Temperature Range	°C	-55 to +275			
Maximum Working Voltage	V	(P x R) ^{1/2}			

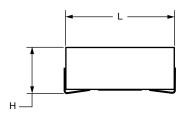


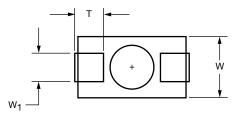


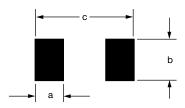
www.vishay.com

Vishay Huntington

DIMENSIONS in inches [millimeters]







GLOBAL MODEL	DIMENSIONS in inches [millimeters]				SOLDER PAD DIMENSIONS			
	L ± 0.015 [0.381]	W ± 0.015 [0.381]	H ± 0.015 [0.381]	W1 ± 0.015 [0.381]	T ± 0.015 [0.381]	a ± 0.015 [0.381]	b ± 0.015 [0.381]	c ± 0.015 [0.381]
SM-1	0.190 [4.83]	0.130 [3.30]	0.110 [2.79]	0.060 [1.52]	0.040 [1.02]	0.062 [1.57]	0.100 [2.54]	0.250 [6.35]
SM-2	0.260 [6.60]	0.155 [3.94]	0.125 [3.18]	0.070 [1.78]	0.070 [1.78]	0.096 [2.44]	0.112 [2.84]	0.337 [8.56]
SM-3	0.625 [15.88]	0.270 [6.86]	0.250 [6.35]	0.120 [3.05]	0.135 [3.43]	0.200 [5.08]	0.150 [3.81]	0.700 [17.78]
SM-4	0.450 [11.43]	0.250 [6.35]	0.180 [4.57]	0.120 [3.05]	0.100 [2.54]	0.155 [3.94]	0.230 [5.84]	0.540 [13.72]
SM-5	0.820 [20.83]	0.295 [7.49]	0.305 [7.75]	0.150 [3.81]	0.190 [4.83]	0.220 [5.59]	0.250 [6.35]	0.900 [22.86]

MATERIAL SPECIFICATIONS

Element: copper-nickel alloy **Encapsulation:** molded epoxy

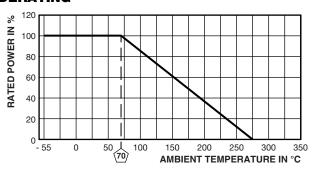
Core: ceramic
Terminal: matte tin

Part Marking: HEI, model, value, tolerance, date code

Note

 Due to resistor size limitations some resistors will have minimal information marked on parts

DERATING



PERFORMANCE					
TEST	CONDITIONS OF TEST	TEST LIMITS			
Thermal Shock	-55 °C to +150 °C, 1000 cycles, 15 min at each extreme	± 0.5 % + 0.05 Ω			
Short Time Overload	5x rated power for 5 s	± 0.5 % + 0.05 Ω			
Low Temperature Storage	-55 °C for 24 h	± 0.5 % + 0.05 Ω			
Load Life	1000 h at rated power, +70 °C, 1.5 h "ON", 0.5 h "OFF"	± 1.0 % + 0.05 Ω			
Resistance to Solder Heat	MIL-STD 202; 260 °C, 10 s	± 0.5 % + 0.05 Ω			
Moisture Resistance	Per MIL-STD 202	± 1.0 % + 0.05 Ω			

PACKAGING						
MODEL	REEL					
	TAPE WIDTH	DIAMETER	PIECES/REEL	PACKAGE CODE		
SM-1	10 mm/ambaasad plastic	178 mm/7"	650	E6		
	12 mm/embossed plastic	330 mm/13"	3000	E7		
SM-2	10 mm/s who seed also like	178 mm/7"	600	E6		
	16 mm/embossed plastic	330 mm/13"	2000	E7		
SM-3	24 mm/ambaasad plastia	178 mm/7"	125	E6		
	24 mm/embossed plastic	330 mm/13"	500	E7		
SM-4	24 mm/ambaasad plastia	178 mm/7"	250	E6		
	24 mm/embossed plastic	330 mm/13"	1000	E7		
SM-5	22 mm/ambaaad plastic	178 mm/7"	180	E6		
21/1-2	32 mm/embossed plastic —	330 mm/13"	500	E7		



Legal Disclaimer Notice

Vishay

Disclaimer

ALL PRODUCT, PRODUCT SPECIFICATIONS AND DATA ARE SUBJECT TO CHANGE WITHOUT NOTICE TO IMPROVE RELIABILITY, FUNCTION OR DESIGN OR OTHERWISE.

Vishay Intertechnology, Inc., its affiliates, agents, and employees, and all persons acting on its or their behalf (collectively, "Vishay"), disclaim any and all liability for any errors, inaccuracies or incompleteness contained in any datasheet or in any other disclosure relating to any product.

Vishay makes no warranty, representation or guarantee regarding the suitability of the products for any particular purpose or the continuing production of any product. To the maximum extent permitted by applicable law, Vishay disclaims (i) any and all liability arising out of the application or use of any product, (ii) any and all liability, including without limitation special, consequential or incidental damages, and (iii) any and all implied warranties, including warranties of fitness for particular purpose, non-infringement and merchantability.

Statements regarding the suitability of products for certain types of applications are based on Vishay's knowledge of typical requirements that are often placed on Vishay products in generic applications. Such statements are not binding statements about the suitability of products for a particular application. It is the customer's responsibility to validate that a particular product with the properties described in the product specification is suitable for use in a particular application. Parameters provided in datasheets and / or specifications may vary in different applications and performance may vary over time. All operating parameters, including typical parameters, must be validated for each customer application by the customer's technical experts. Product specifications do not expand or otherwise modify Vishay's terms and conditions of purchase, including but not limited to the warranty expressed therein.

Hyperlinks included in this datasheet may direct users to third-party websites. These links are provided as a convenience and for informational purposes only. Inclusion of these hyperlinks does not constitute an endorsement or an approval by Vishay of any of the products, services or opinions of the corporation, organization or individual associated with the third-party website. Vishay disclaims any and all liability and bears no responsibility for the accuracy, legality or content of the third-party website or for that of subsequent links.

Vishay products are not designed for use in life-saving or life-sustaining applications or any application in which the failure of the Vishay product could result in personal injury or death unless specifically qualified in writing by Vishay. Customers using or selling Vishay products not expressly indicated for use in such applications do so at their own risk. Please contact authorized Vishay personnel to obtain written terms and conditions regarding products designed for such applications.

No license, express or implied, by estoppel or otherwise, to any intellectual property rights is granted by this document or by any conduct of Vishay. Product names and markings noted herein may be trademarks of their respective owners.