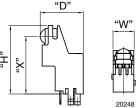




Side View Pin-In-Paste Holder: D = 9.0 mm, H = 8.05 mm, W = 6.2 mm, X = 5.15 mm





FEATURES

• Material categorization: for definitions of compliance please see www.vishay.com/doc?99912



RoHS

COMPLIANT HALOGEN FREE **GREEN** (5-2008)

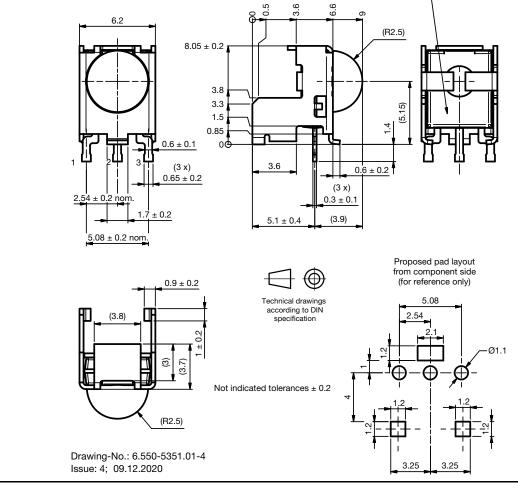
AVAILABLE FOR

Marking area

- TSOP33...
- TSOP53...
- TSOP13...
- TSOP93...
- TSSP53...

NAME	LENS AXIS (X)	VIEW	TYPE	HEIGHT (H)	WIDTH (W)	DEPTH (D)
P10TR	5.15	Side	Holder	8.05	6.2	9.0

MECHANICAL DIMENSIONS in millimeters

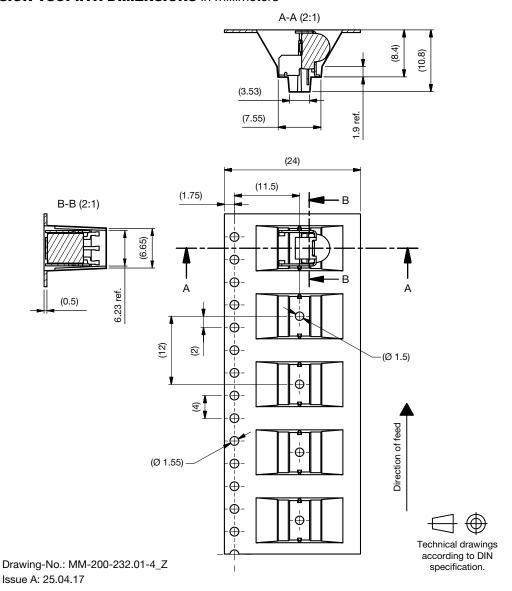


Rev. 1.4, 09-Dec-2020 Document Number: 82794

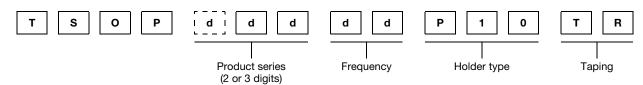




TAPING VERSION TSOP..TR DIMENSIONS in millimeters



ORDERING INFORMATION



Note

• d = "digit", please consult the list of available series on the previous page to create a valid part number

Example: TSOP53438P10TR

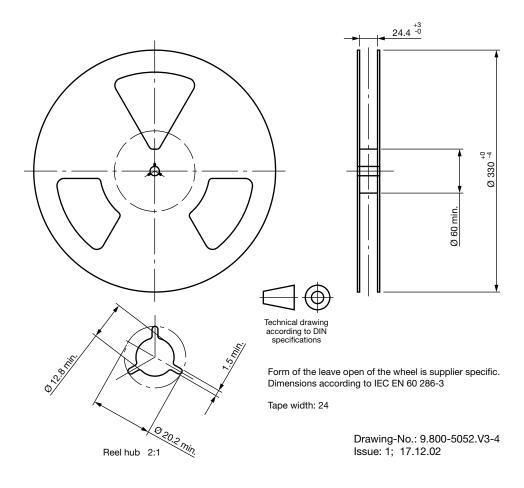
PACKAGING QUANTITY

• 500 pieces per reel

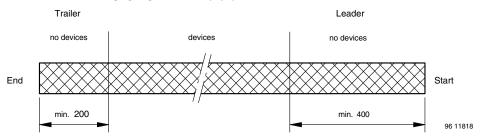


Vishay Semiconductors

REEL DIMENSIONS in millimeters



LEADER AND TRAILER DIMENSIONS in millimeters



COVER TAPE PEEL STRENGTH

According to DIN EN 60286-3 0.1 N to 1.3 N 300 ± 10 mm/min. 165° to 180° peel angle



Vishay Semiconductors

ASSEMBLY INSTRUCTIONS

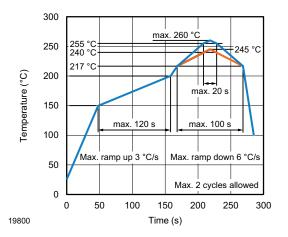
Reflow Soldering

- Reflow soldering must be done within 72 h while stored under a max. temperature of 30 °C, 60 % RH after opening the dry pack envelope
- Set the furnace temperatures for pre-heating and heating in accordance with the reflow temperature profile as shown in the diagram. Exercise extreme care to keep the maximum temperature below 260 °C. The temperature shown in the profile means the temperature at the device surface. Since there is a temperature difference between the component and the circuit board, it should be verified that the temperature of the device is accurately being measured
- Handling after reflow should be done only after the work surface has been cooled off

Manual Soldering

- Use a soldering iron of 25 W or less. Adjust the temperature of the soldering iron below 300 °C
- Finish soldering within 3 s
- Handle products only after the temperature has cooled off

VISHAY LEAD (Pb)-FREE REFLOW SOLDER PROFILE



LABEL

Standard bar code labels for finished goods

The standard bar code labels are product labels and used for identification of goods. The finished goods are packed in final packing area. The standard packing units are labeled with standard bar code labels before transported as finished goods to warehouses. The labels are on each packing unit and contain Vishay Semiconductor GmbH specific data.

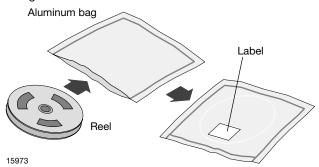


Vishay Semiconductors

PLAIN WRITING	ABBREVIATION	LENGTH	
Item-description	-	18	
Item-number	INO	8	
Selection-code	SEL	3	
LOT-/serial-number	BATCH	10	
Data-code	COD	3 (YWW)	
Plant-code	PTC	2	
Quantity	QTY	8	
Accepted by	ACC	-	
Packed by	PCK	-	
Mixed code indicator	MIXED CODE	-	
Origin	xxxxxx+	Company logo	
LONG BAR CODE TOP	TYPE	LENGTH	
Item-number	N	8	
Plant-code	N	2	
Sequence-number	X	3	
Quantity	N	8	
Total length	-	21	
SHORT BAR CODE BOTTOM	TYPE	LENGTH	
Selection-code	X	3	
Data-code	N	3	
Batch-number	X	10	
Filter	-	1	
Total length	_	17	

DRY PACKING

The reel is packed in an anti-humidity bag to protect the devices from absorbing moisture during transportation and storage.



FINAL PACKING

The sealed reel is packed into a cardboard box. A secondary cardboard box is used for shipping purposes.



www.vishay.com

Vishay Semiconductors

RECOMMENDED METHOD OF STORAGE

Dry box storage is recommended as soon as the aluminum bag has been opened to prevent moisture absorption. The following conditions should be observed, if dry boxes are not available:

- Storage temperature 10 °C to 30 °C
- Storage humidity ≤ 60 % RH max.

After more than 72 h under these conditions moisture content will be too high for reflow soldering.

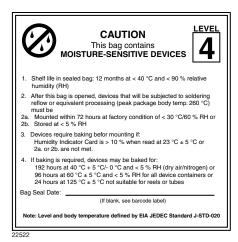
In case of moisture absorption, the devices will recover to the former condition by drying under the following condition:

192 h at 40 °C + 5 °C / - 0 °C and < 5 % RH (dry air / nitrogen) or

96 h at 60 °C + 5 °C and < 5 % RH for all device containers or

24 h at 125 °C + 5 °C not suitable for reel or tubes.

An EIA JEDEC® standard J-STD-020 level 4 label is included on all dry bags.



EIA JEDEC standard J-STD-020 level 4 label is included on all dry bags

ESD PRECAUTION

Proper storage and handling procedures should be followed to prevent ESD damage to the devices especially when they are removed from the antistatic shielding bag. Electrostatic sensitive devices warning labels are on the packaging.

VISHAY SEMICONDUCTORS STANDARD BAR CODE LABELS

The Vishay Semiconductors standard bar code labels are printed at final packing areas. The labels are on each packing unit and contain Vishay Semiconductors specific data.



22645