Phao... Line Frequency Capacitors



Vishay ESTA

Line Frequency Capacitors 50 Hz / 60 Hz All-Film Technology



LINKS TO ADDITIONAL RESOURCES

FEATURES

- Dielectric liquid biodegradable
- High quality materials
- Over pressure switch
- Massive connection studs (M12 or M20)

APPLICATIONS

- Induction furnaces and heaters
- Improve power factor
- Tune special furnace circuits

STANDARDS

• IEC CEI 60110-1

Note

Capacitor in accordance with other standards available upon request



QUICK REFERENCE DATA						
Series	Phao line frequency					
Description	Line frequency capacitors, indoor					
Туре	Capacitors, induction heating					
Technology	All-film polypropylene / aluminum foil					
Voltage min. (V)	850					
Voltage max. (V)	3000					
Frequency min. (Hz)	50					
Frequency max. (Hz)	60					
Output min. (kvar)	25					
Output max. (kvar)	800					

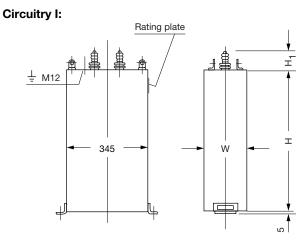
TECHNICAL DATA						
Internal connection	Single phase (dead case) Circuitry I to IX					
Discharge resistor	Available					
Temperature category	-25 °C to +45 °C					
Capacitance tolerance	-5 % / +5 %					
Dielectric	All-film polypropylene / aluminum foil					
Impregnating agent	Synthetic oil (non-PCB)					
Protection	Internal fuses available / pressure monitoring device					
Standards	IEC CEI 60110-1					
Cooling system	Self-cooling, water-cooled capacitors can be supplied upon request					
Bushings	Porcelain, screw type, M12 / M20					
Casing	Stainless steel / brass sheet welded					
Mounting	Upright or horizontally position					
Standard color	RAL 7033 / other colors available upon request					

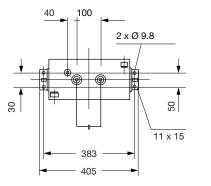
Revision: 11-Oct-2021

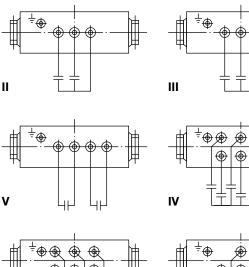


Vishay ESTA

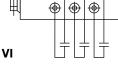
FORMS OF CONSTRUCTION

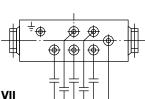


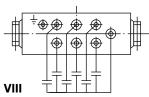


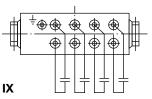


Additional Circuitry Versions:









Standard case dimensions: 345 mm x 135 mm / 175 mm x H mm (other dimensions upon request)

DIMENSIONS AND WEIGHT									
RATED VOLTAGE U _N (V)	OUTPUT Q _n AT 50 Hz (kvar)	CURRENT AT 50 Hz (A) BUSHING		CASING DIMENSIONS L x W x H (mm)	WEIGHT (kg)	CIRCUITRY			
850	370	435	M20	345 x 135 x 1000	72	I			
900	360	400	M20	345 x 135 x 985	71	I			
1000	380	380	M20	345 x 135 x 985	71	I			
1200	480	400	M20	345 x 135 x 990	71	ļ			
1500	520	347	M12	345 x 135 x 1000	72	I			
2000	530	265	M12	345 x 135 x 990	71	I			
2400	730	304	M12	345 x 175 x 995	90	I			
3000	690	230	M12	345 x 175 x 1000	91	I			

Notes

60 Hz on request

Shown are the maximum power ratings.

Other ratings, voltages, and subdivisions are available on request



Phao... Line Frequency Capacitors

Vishay ESTA

TYPE NOMENCLATURE										
P h a w o 850 / 500 / 1 S - DR - 60 Hz - EW 1 2 3 4 5 6 7 8 9 10 11										
1	2	3	4	5	6	7	8	9	10	11
Ph: power capacitor	a: all-film dielectric	w: water cooled n. E.: air cooled	o: non PCB impregnating agent	Voltage (V or kV)	Total output (kvar)	1-phase	S: partial outputs n. E.: one output	ST: thermostat KL: PTC resistor n. E.: without monitoring	60 Hz: frequency n. E.: 50 Hz	EW: discharge resistor n. E.: without discharge resistor

Note

• n. E. = no entry



Vishay

Disclaimer

ALL PRODUCT, PRODUCT SPECIFICATIONS AND DATA ARE SUBJECT TO CHANGE WITHOUT NOTICE TO IMPROVE RELIABILITY, FUNCTION OR DESIGN OR OTHERWISE.

Vishay Intertechnology, Inc., its affiliates, agents, and employees, and all persons acting on its or their behalf (collectively, "Vishay"), disclaim any and all liability for any errors, inaccuracies or incompleteness contained in any datasheet or in any other disclosure relating to any product.

Vishay makes no warranty, representation or guarantee regarding the suitability of the products for any particular purpose or the continuing production of any product. To the maximum extent permitted by applicable law, Vishay disclaims (i) any and all liability arising out of the application or use of any product, (ii) any and all liability, including without limitation special, consequential or incidental damages, and (iii) any and all implied warranties, including warranties of fitness for particular purpose, non-infringement and merchantability.

Statements regarding the suitability of products for certain types of applications are based on Vishay's knowledge of typical requirements that are often placed on Vishay products in generic applications. Such statements are not binding statements about the suitability of products for a particular application. It is the customer's responsibility to validate that a particular product with the properties described in the product specification is suitable for use in a particular application. Parameters provided in datasheets and / or specifications may vary in different applications and performance may vary over time. All operating parameters, including typical parameters, must be validated for each customer application by the customer's technical experts. Product specifications do not expand or otherwise modify Vishay's terms and conditions of purchase, including but not limited to the warranty expressed therein.

Hyperlinks included in this datasheet may direct users to third-party websites. These links are provided as a convenience and for informational purposes only. Inclusion of these hyperlinks does not constitute an endorsement or an approval by Vishay of any of the products, services or opinions of the corporation, organization or individual associated with the third-party website. Vishay disclaims any and all liability and bears no responsibility for the accuracy, legality or content of the third-party website or for that of subsequent links.

Vishay products are not designed for use in life-saving or life-sustaining applications or any application in which the failure of the Vishay product could result in personal injury or death unless specifically qualified in writing by Vishay. Customers using or selling Vishay products not expressly indicated for use in such applications do so at their own risk. Please contact authorized Vishay personnel to obtain written terms and conditions regarding products designed for such applications.

No license, express or implied, by estoppel or otherwise, to any intellectual property rights is granted by this document or by any conduct of Vishay. Product names and markings noted herein may be trademarks of their respective owners.

© 2025 VISHAY INTERTECHNOLOGY, INC. ALL RIGHTS RESERVED

Revision: 01-Jan-2025

1