Available


V20150S-E3, VF20150S-E3, VB20150S-E3, VI20150S-E3

www.vishay.com

Vishay General Semiconductor

High Voltage Trench MOS Barrier Schottky Rectifier

Ultra Low $V_F = 0.55 \text{ V}$ at $I_F = 5 \text{ A}$



PRIMARY CHARACTERISTICS						
I _{F(AV)}	20 A					
V_{RRM}	150 V					
I _{FSM}	160 A					
V_F at $I_F = 20 A$	0.75 V					
T _J max.	150 °C					
Package	TO-220AB, ITO-220AB, D ² PAK (TO-263AB), TO-262AA					
Circuit configuration	Single					

FEATURES





- · Low forward voltage drop, low power losses
- · High efficiency operation



- Meets MSL level 1, per J-STD-020, LF maximum peak of 245 °C (for TO-263AB package)
- Solder bath temperature 275 °C maximum, 10 s, per JESD 22-B106 (for TO-220AB, ITO-220AB, and TO-262AA package)
- Material categorization: for definitions of compliance please see www.vishay.com/doc?99912

TYPICAL APPLICATIONS

For use in high frequency converters, switching power supplies, freewheeling diodes, OR-ing diode, DC/DC converters and reverse battery protection.

MECHANICAL DATA

Case: TO-220AB, ITO-220AB, D^2PAK (TO-263AB), and TO-262AA

Molding compound meets UL 94 V-0 flammability rating Base P/N-E3 - RoHS-compliant, commercial grade

Terminals: matte tin plated leads, solderable per J-STD-002 and JESD 22-B102

E3 suffix meets JESD 201 class 1A whisker test

Polarity: as marked

Mounting Torque: 10 in-lbs max.

MAXIMUM RATINGS (T _A = 25 °C unless otherwise noted)							
PARAMETER	SYMBOL	V20150S	VF20150S	VB20150S	VI20150S	UNIT	
Max. repetitive peak reverse voltage	V_{RRM}	150			V		
Max. average forward rectified current (fig. 1)	I _{F(AV)}	20			Α		
Peak forward surge current 8.3 ms single halfsine-wave superimposed on rated load	I _{FSM}	160			Α		
Non-repetitive avalanche energy at T _J = 25 °C, L = 60 mH	E _{AS}	150		mJ			
Peak repetitive reverse current at t_p = 2 μ s, 1 kHz, T_J = 38 °C \pm 2 °C	I _{RRM}	м 0.5			Α		
Voltage rate of change (rated V _R)		10 000		V/µs			
Isolation voltage (ITO-220AB only) from terminal to heatsink t = 1 min	nk t = 1 min V _{AC}			1500			
Operating junction and storage temperature range	T _J , T _{STG}		-55 to	o +150		°C	

V20150S-E3, VF20150S-E3, VB20150S-E3, VI20150S-E3

www.vishay.com

Vishay General Semiconductor

ELECTRICAL CHARACTERISTICS (T _A = 25 °C unless otherwise noted)								
PARAMETER	TEST CO	TEST CONDITIONS		TYP	MAX	UNIT		
Breakdown voltage	I _R = 1.0 mA	T _A = 25 °C	V_{BR}	150 (min.)	=	V		
Instantaneous forward voltage (1)	I _F = 5 A		V _F	0.69	-	V		
	I _F = 10 A	T _A = 25 °C		0.84	-			
	I _F = 20 A			1.15	1.43			
	I _F = 5 A	T _A = 125 °C		0.55	-			
	I _F = 10 A			0.64	-			
	I _F = 20 A			0.75	0.82			
Reverse current (2)	V _R = 100 V	T _A = 25 °C	I _R	2	-	μA		
	V _R = 100 V	T _A = 125 °C		2.5	-	mA		
	V _R = 150 V	T _A = 25 °C		=	250	μA		
	v _R = 150 v	T _A = 125 °C		5	25	mA		

Notes

⁽²⁾ Pulse test: Pulse width ≤ 40 ms

THERMAL CHARACTERISTICS (T _A = 25 °C unless otherwise noted)							
PARAMETER	SYMBOL	V20150S	VF20150S	VB20150S	VI20150S	UNIT	
Typical thermal resistance	$R_{ heta JC}$	2.0	4.0	2.0	2.0	°C/W	

ORDERING INFORMATION (Example)								
PACKAGE	PREFERRED P/N	UNIT WEIGHT (g)	PACKAGE CODE	BASE QUANTITY	DELIVERY MODE			
TO-220AB	V20150S-E3/4W	1.88	4W	50/tube	Tube			
ITO-220AB	VF20150S-E3/4W	1.75	4W	50/tube	Tube			
TO-263AB	VB20150S-E3/4W	1.39	4W	50/tube	Tube			
TO-263AB	VB20150S-E3/8W	1.39	8W	800/reel	Tape and reel			
TO-262AA	VI20150S-E3/4W	1.45	4W	50/tube	Tube			

RATINGS AND CHARACTERISTICS CURVES (T_A = 25 °C unless otherwise noted)

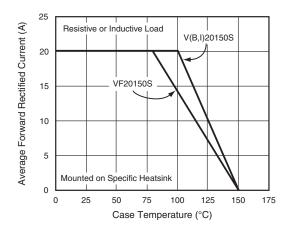


Fig. 1 - Maximum Forward Current Derating Curve

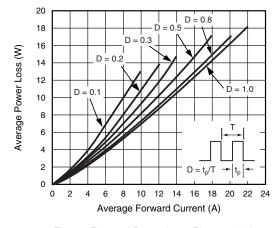
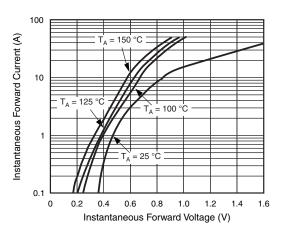


Fig. 2 - Forward Power Loss Characteristics

 $^{^{(1)}\,}$ Pulse test: 300 μs pulse width, 1 % duty cycle



www.vishay.com

Fig. 3 - Typical Instantaneous Forward Characteristics

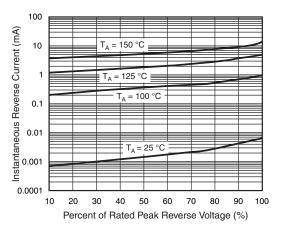


Fig. 4 - Typical Reverse Characteristics

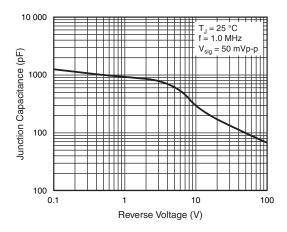


Fig. 5 - Typical Junction Capacitance

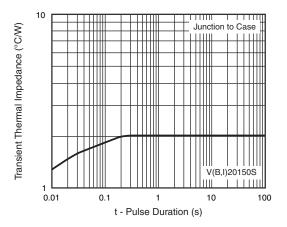


Fig. 6 - Typical Transient Thermal Impedance

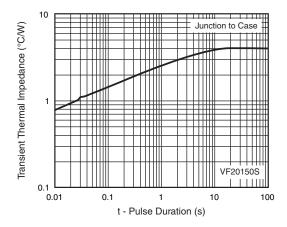


Fig. 7 - Typical Transient Thermal Impedance

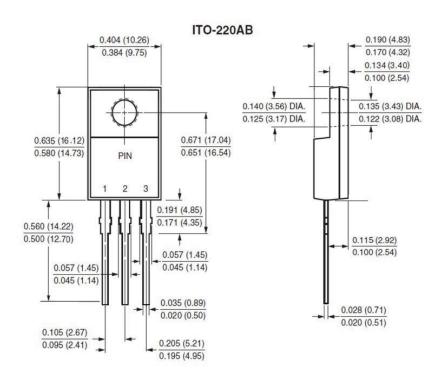
V20150S-E3, VF20150S-E3, VB20150S-E3, VI20150S-E3

www.vishay.com

Vishay General Semiconductor

PACKAGE OUTLINE DIMENSIONS in inches (millimeters)

TO-220AB 0.415 (10.54) 0.380 (9.65) 0.185 (4.70) 0.161 (4.08) 0.175 (4.44) 0.139 (3.53) 0.055 (1.39) 0.113 (2.87) 0.045 (1.14) 0.103 (2.62) 0.603 (15.32) 0.635 (16.13) 0.573 (14.55) 0.625 (15.87) PIN 0.350 (8.89) 0.330 (8.38) 0.160 (4.06) 1.148 (29.16) 0.140 (3.56) 1.118 (28.40) 0.110 (2.79) 0.100 (2.54) 0.057 (1.45) 0.045 (1.14) 0.560 (14.22) 0.530 (13.46) 0.035 (0.90) 0.028 (0.70) 0.104 (2.65) 0.022 (0.56) 0.205 (5.20) 0.096 (2.45) 0.014 (0.36) 0.195 (4.95)

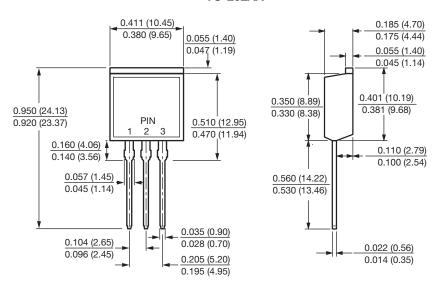


V20150S-E3, VF20150S-E3, VB20150S-E3, VI20150S-E3

www.vishay.com

Vishay General Semiconductor

TO-262AA



D²PAK (TO-263AB) 0.411 (10.45) 0.190 (4.83) 0.380 (9.65) 0.160 (4.06) 0.055 (1.40) 0.045 (1.14) 0.245 (6.22) MIN. 0.055 (1.40) 0.360 (9.14) 0.047 (1.19) 0.320 (8.13) 0.624 (15.85) 0.591 (15.00) Κ -0 to 0.01 (0 to 0.254) 0.110 (2.79) 0.090 (2.29) 0.037 (0.940) 0.021 (0.53) 0.027 (0.686) 0.014 (0.36) 0.105 (2.67) 0.140 (3.56) 0.095 (2.41) 0.205 (5.20) 0.110 (2.79) 0.195 (4.95)

0.42 (10.66) MIN. 0.47 (10.66) MIN. 0.33 (8.38) MIN. 0.591 (15.00) 0.105 (2.67) 0.095 (2.41)



Legal Disclaimer Notice

Vishay

Disclaimer

ALL PRODUCT, PRODUCT SPECIFICATIONS AND DATA ARE SUBJECT TO CHANGE WITHOUT NOTICE TO IMPROVE RELIABILITY, FUNCTION OR DESIGN OR OTHERWISE.

Vishay Intertechnology, Inc., its affiliates, agents, and employees, and all persons acting on its or their behalf (collectively, "Vishay"), disclaim any and all liability for any errors, inaccuracies or incompleteness contained in any datasheet or in any other disclosure relating to any product.

Vishay makes no warranty, representation or guarantee regarding the suitability of the products for any particular purpose or the continuing production of any product. To the maximum extent permitted by applicable law, Vishay disclaims (i) any and all liability arising out of the application or use of any product, (ii) any and all liability, including without limitation special, consequential or incidental damages, and (iii) any and all implied warranties, including warranties of fitness for particular purpose, non-infringement and merchantability.

Statements regarding the suitability of products for certain types of applications are based on Vishay's knowledge of typical requirements that are often placed on Vishay products in generic applications. Such statements are not binding statements about the suitability of products for a particular application. It is the customer's responsibility to validate that a particular product with the properties described in the product specification is suitable for use in a particular application. Parameters provided in datasheets and / or specifications may vary in different applications and performance may vary over time. All operating parameters, including typical parameters, must be validated for each customer application by the customer's technical experts. Product specifications do not expand or otherwise modify Vishay's terms and conditions of purchase, including but not limited to the warranty expressed therein.

Hyperlinks included in this datasheet may direct users to third-party websites. These links are provided as a convenience and for informational purposes only. Inclusion of these hyperlinks does not constitute an endorsement or an approval by Vishay of any of the products, services or opinions of the corporation, organization or individual associated with the third-party website. Vishay disclaims any and all liability and bears no responsibility for the accuracy, legality or content of the third-party website or for that of subsequent links.

Vishay products are not designed for use in life-saving or life-sustaining applications or any application in which the failure of the Vishay product could result in personal injury or death unless specifically qualified in writing by Vishay. Customers using or selling Vishay products not expressly indicated for use in such applications do so at their own risk. Please contact authorized Vishay personnel to obtain written terms and conditions regarding products designed for such applications.

No license, express or implied, by estoppel or otherwise, to any intellectual property rights is granted by this document or by any conduct of Vishay. Product names and markings noted herein may be trademarks of their respective owners.