www.vishay.com

**Vishay BCcomponents** 

# NTC Thermistors, Epoxy PVC Long Leads Sensors

## LINKS TO ADDITIONAL RESOURCES



QUICK REFERENCE DATA					
PARAMETER	VALUE	UNIT			
Resistance value at 25 °C (R <sub>25</sub> )	2.2K to 100K	Ω			
Tolerance on $R_{25}$ -value <sup>(2)</sup>	± 3	%			
B <sub>25/85</sub> -value	3977 to 4190	К			
Tolerance on B <sub>25/85</sub> -value	± 0.75 to ± 1.5	%			
Operating temperature range at zero dissipation	-40 to +85	°C			
Maximum power dissipation at 55 °C	250	mW			
Min. dielectric withstanding voltage between terminals and sensor body	1500	V <sub>AC</sub>			
Dissipation factor	6.0	mW/K			
Response time <sup>(1)</sup>	≈ 7	S			
Weight	≈ 4	g			

#### Notes

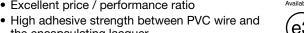
<sup>(1)</sup> Response time in silicone oil MS 200/50. This is the time needed for the sensor to reach 63.2 % of the total temperature difference when subjected to a temperature change from 25 °C in air to 85 °C in oil

 $^{(2)}$  Tighter tolerances on  $R_{25}$  are available upon request

### **FEATURES**

- · Accurate over wide temperature range
- High stability
- Excellent price / performance ratio

the encapsulating lacquer



 Material categorization: for definitions of compliance please see www.vishay.com/doc?99912

### **APPLICATIONS**

Temperature measurement, sensing and control in remote locations and for various environmental conditions.

### DESCRIPTION

These sensors exist of a small NTC chip reflow soldered between two AWG #24 UL-2468 style wires. They are lacquered and insulated with black epoxy.

### MARKING

UL mark on wire, no mark on body.

### PACKAGING

The thermistors are packed in cardboard boxes; each box containing 500 pieces.

### **DESIGN-IN SUPPORT**

Other wire length and wire type (UL-2651 style PVC 105 °C), other wire gauge, are available on request.

The products can be provided with a connector on request. A UL-2651 105 °C multistranded version is available as NTCLE430.

For complete curve computation, please visit: www.vishay.com/thermistors/ntc-curve-list/

### MOUNTING

Important mounting and handling instructions: see www.vishay.com/doc?29222

By soldering or clamping the wire ends, in any position. Body can be inserted or taped attached. Not intended for fluid immersed applications.

ELECTRICAL DATA AND ORDERING INFORMATION							
			в то	SAP MATERIAL AND ORDERING NUMBER			ORDERING NUMBER
<b>R</b> 25 (Ω)	R <sub>25</sub> -TOL. (± %)	В <sub>25/85</sub> (К)	B <sub>25/85</sub> -TOL. (± %)	RoHS COMPLIANT WITH EXEMPTION <sup>(1)</sup>	RoHS COMPLIANT		
2200	3	3977	0.75	NTCLE400E3222H	NTCLE400E3222HA		
4700	3	3977	0.75	NTCLE400E3472H	NTCLE400E3472HA		
5000	3	3977	0.75	NTCLE400E3502H	NTCLE400E3502HA		
10 000	3	3977	0.75	NTCLE400E3103H	NTCLE400E3103HA		
47 000	3	4090	1.5	NTCLE400E3473H	NTCLE400E3473HA		
100 000	3	4190	1.5	NTCLE400E3104H	NTCLE400E3104HA		

#### Notes

Preferred versions for new designs

(1) RoHS exemption 7(c)-I: electrical and electronic components containing lead in a glass or ceramic other than dielectric ceramic in capacitors, e.g. piezo-electronic devices, or in a glass or ceramic matrix compound

1

Revision: 20-Apr-2021

Document Number: 29187

For technical questions, contact: nlr@vishay.com THIS DOCUMENT IS SUBJECT TO CHANGE WITHOUT NOTICE. THE PRODUCTS DESCRIBED HEREIN AND THIS DOCUMENT ARE SUBJECT TO SPECIFIC DISCLAIMERS, SET FORTH AT www.vishav.com/doc?91000

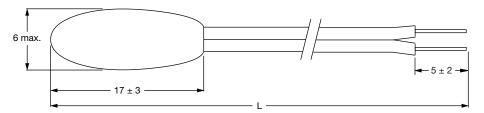
RoHS COMPLIANT



## Vishay BCcomponents

## **DIMENSIONS** in millimeters

Epoxy-coated type NTCLE400E....

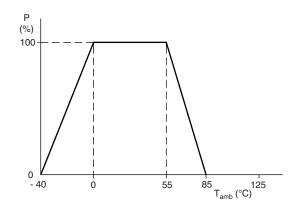


L = 400 mm + 15 / - 0

Other wire lengths or connector attached available on request.

## DERATING

Power derating curve.



### Note

• Zero power is considered as measuring power max. 1 % of max. power



## Vishay BCcomponents

T <sub>OPER</sub>	PART NR. NTCLE400E3222H(A)	PART NR. NTCLE400E3472H(A)	PART NR. NTCLE400E3502H(A)	PART NR. NTCLE400E3103H(A)	R-TOL.	α	T-TOL
(°C)	<b>R</b> T (Ω)	<b>R</b> T (Ω)	<b>R</b> T (Ω)	<b>R</b> T (Ω)	(± %)	(%/K)	(± °C)
-40	73 061	156 084	166 047	332 094	5.87	-6.62	0.89
-35	52 778	112 753	119 950	239 900	5.60	-6.39	0.88
-30	38 544	82 344	87 600	175 200	5.33	-6.18	0.86
-25	28 443	60 765	64 643	129 287	5.08	-5.98	0.85
-20	21 199	45 288	48 179	96 358	4.83	-5.78	0.84
-15	15 950	34 075	36 250	72 500	4.60	-5.60	0.82
-10	12 110	25 872	27 523	55 046	4.37	-5.42	0.81
-5	9275	19 814	21 078	42 157	4.15	-5.25	0.79
0	7162	15 300	16 277	32 554	3.94	-5.09	0.77
5	5574	11 909	12 669	25 339	3.74	-4.93	0.76
10	4372	9340	9936	19 872	3.55	-4.79	0.74
15	3454	7378	7849	15 698	3.36	-4.64	0.72
20	2747	5869	6244	12 488	3.18	-4.51	0.70
25	2200	4700	5000	10 000	3.00	-4.38	0.69
30	1773	3788	4030	8059	3.17	-4.25	0.75
35	1438	3071	3267	6535	3.33	-4.13	0.81
40	1173	2505	2665	5330	3.49	-4.02	0.87
45	961.8	2055	2186	4372	3.65	-3.91	0.93
50	793.2	1694	1803	3605	3.80	-3.80	1.00
55	657.5	1405	1494	2989	3.94	-3.70	1.07
60	547.8	1170	1245	2490	4.08	-3.60	1.13
65	458.6	979.7	1042	2084	4.22	-3.51	1.20
70	385.7	823.9	876.5	1753	4.35	-3.42	1.27
75	325.8	696.0	740.5	1481	4.48	-3.33	1.35
80	276.4	590.5	628.2	1256	4.60	-3.25	1.42
85	235.5	503.0	585.2	1070	4.73	-3.17	1.49

Revision: 20-Apr-2021

3

Document Number: 29187

For technical questions, contact: <u>nlr@vishay.com</u> THIS DOCUMENT IS SUBJECT TO CHANGE WITHOUT NOTICE. THE PRODUCTS DESCRIBED HEREIN AND THIS DOCUMENT ARE SUBJECT TO SPECIFIC DISCLAIMERS, SET FORTH AT <u>www.vishay.com/doc?91000</u>



Vishay BCcomponents

T <sub>OPER</sub>	PART NR. NTCLE400E3473H(A)	R-TOL.	α	T-TOL
(°C)	<b>R</b> T (Ω)	(± %)	(%/K)	(± °C)
-40	1 589 068	8.91	-6.54	1.36
-35	1 151 627	8.34	-6.34	1.32
-30	842 790	7.79	-6.15	1.27
-25	622 597	7.27	-5.96	1.22
-20	464 110	6.77	-5.79	1.17
-15	348 989	6.28	-5.62	1.12
-10	264 628	5.82	-5.45	1.07
-5	202 280	5.37	-5.30	1.01
0	155 823	4.94	-5.14	0.96
5	120 932	4.52	-5.00	0.91
10	94 528	4.12	-4.86	0.85
15	74 399	3.74	-4.72	0.79
20	58 945	3.36	-4.59	0.73
25	47 000	3.00	-4.47	0.67
30	37 706	3.35	-4.35	0.77
35	30 429	3.69	-4.23	0.87
40	24 696	4.02	-4.12	0.97
45	20 154	4.33	-4.01	1.08
50	16 534	4.64	-3.91	1.19
55	13 633	4.94	-3.81	1.30
60	11 296	5.23	-3.71	1.41
65	9404	5.51	-3.62	1.52
70	7865	5.78	-3.53	1.64
75	6607	6.04	-3.44	1.75
80	5573	6.30	-3.36	1.87
85	4721	6.55	-3.28	2.00

Revision: 20-Apr-2021

4 For technical questions, contact: <u>nlr@vishay.com</u> Document Number: 29187

THIS DOCUMENT IS SUBJECT TO CHANGE WITHOUT NOTICE. THE PRODUCTS DESCRIBED HEREIN AND THIS DOCUMENT ARE SUBJECT TO SPECIFIC DISCLAIMERS, SET FORTH AT www.vishay.com/doc?91000



Vishay BCcomponents

RESISTANCE VALUES AT INTERMEDIATE TEMPERATURES WITH $m{R_{25}}$ AT 100 k $\Omega$				
Т <sub>орек</sub> (°С)	PART NR. NTCLE400E3104H(A) Rτ (Ω)		α (%/K)	T-TOL. (± °C)
-40	3 666 299	9.05	-6.69	1.35
-35	2 637 588	8.47	-6.49	1.31
-30	1 916 576	7.91	-6.29	1.26
-25	1 406 111	7.37	-6.10	1.21
-20	1 041 184	6.86	-5.92	1.16
-15	777 846	6.36	-5.75	1.11
-10	586 097	5.89	-5.58	1.06
-5	445 257	5.43	-5.42	1.00
0	340 942	4.99	-5.26	0.95
5	263 054	4.56	-5.11	0.89
10	204 446	4.15	-4.97	0.84
15	160 014	3.75	-4.83	0.78
20	126 087	3.37	-4.70	0.72
25	100 000	3.00	-4.57	0.66
30	79 808	3.36	-4.45	0.75
35	64 077	3.70	-4.33	0.86
40	51 745	4.04	-4.22	0.96
45	42 021	4.36	-4.11	1.06
50	34 308	4.68	-4.00	1.17
55	28 156	4.98	-3.90	1.28
60	23 222	5.28	-3.80	1.39
65	19 246	5.57	-3.71	1.50
70	16 025	5.85	-3.62	1.62
75	13 402	6.12	-3.53	1.73
80	11 258	6.38	-3.45	1.85
85	9496	6.64	-3.36	1.97

## **TESTS AND REQUIREMENTS**

STABILITY TESTS					
IEC	TEST	PROCEDURE	DRIFT REQUIREMENT		
60068-2-2	Endurance dry heat	85 °C; 1000 h	∆ <i>R/R</i> < 5 %		
60068-2-1	Endurance cold	-40 °C; 1000 h	∆ <i>R/R</i> < 5 %		
60539	Endurance max. dissipation	250 mW; 55 °C; 1000 h	∆ <i>R/R</i> < 5 %		
60068-2-3	Damp heat, steady state	56 days at 40 °C; 90 % to 95 % RH	$\Delta R/R < 7 \%$		
60068-20-14	Rapid change of temperature	-40 °C to +85 °C; 50 cycles	∆ <i>R/R</i> < 5 %		

Revision: 20-Apr-2021

5

Document Number: 29187



Vishay

## Disclaimer

ALL PRODUCT, PRODUCT SPECIFICATIONS AND DATA ARE SUBJECT TO CHANGE WITHOUT NOTICE TO IMPROVE RELIABILITY, FUNCTION OR DESIGN OR OTHERWISE.

Vishay Intertechnology, Inc., its affiliates, agents, and employees, and all persons acting on its or their behalf (collectively, "Vishay"), disclaim any and all liability for any errors, inaccuracies or incompleteness contained in any datasheet or in any other disclosure relating to any product.

Vishay makes no warranty, representation or guarantee regarding the suitability of the products for any particular purpose or the continuing production of any product. To the maximum extent permitted by applicable law, Vishay disclaims (i) any and all liability arising out of the application or use of any product, (ii) any and all liability, including without limitation special, consequential or incidental damages, and (iii) any and all implied warranties, including warranties of fitness for particular purpose, non-infringement and merchantability.

Statements regarding the suitability of products for certain types of applications are based on Vishay's knowledge of typical requirements that are often placed on Vishay products in generic applications. Such statements are not binding statements about the suitability of products for a particular application. It is the customer's responsibility to validate that a particular product with the properties described in the product specification is suitable for use in a particular application. Parameters provided in datasheets and / or specifications may vary in different applications and performance may vary over time. All operating parameters, including typical parameters, must be validated for each customer application by the customer's technical experts. Product specifications do not expand or otherwise modify Vishay's terms and conditions of purchase, including but not limited to the warranty expressed therein.

Hyperlinks included in this datasheet may direct users to third-party websites. These links are provided as a convenience and for informational purposes only. Inclusion of these hyperlinks does not constitute an endorsement or an approval by Vishay of any of the products, services or opinions of the corporation, organization or individual associated with the third-party website. Vishay disclaims any and all liability and bears no responsibility for the accuracy, legality or content of the third-party website or for that of subsequent links.

Except as expressly indicated in writing, Vishay products are not designed for use in medical, life-saving, or life-sustaining applications or for any other application in which the failure of the Vishay product could result in personal injury or death. Customers using or selling Vishay products not expressly indicated for use in such applications do so at their own risk. Please contact authorized Vishay personnel to obtain written terms and conditions regarding products designed for such applications.

No license, express or implied, by estoppel or otherwise, to any intellectual property rights is granted by this document or by any conduct of Vishay. Product names and markings noted herein may be trademarks of their respective owners.

© 2024 VISHAY INTERTECHNOLOGY, INC. ALL RIGHTS RESERVED

Revision: 01-Jan-2024