

www.vishay.com

Vishay Dale

## Wirewound Resistors, Open Style, Current Shunts, **Custom Tailored, Very Low Value, High Precision**



#### **FEATURES**

· Custom-made four-terminal resistors to meet your individual specifications



- Extremely low resistance values for current sensing applications
- Precision resistance tolerance
- Low temperature coefficients
- Complete welded construction
- · Material categorization: For definitions of compliance please see www.vishay.com/doc?99912

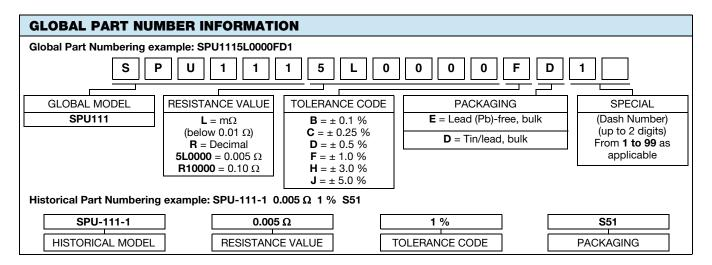
The mechanical configurations and electrical properties of our shunts are made to your specifications. The following are examples of "Typical Electrical Specifications" from several existing custom designs. Consult our engineering department for help in designing your own configuration and/or electrical properties, see email address at the bottom of this page.

| STANDARD ELECTRICAL SPECIFICATIONS |                     |                                  |                           |                  |                               |
|------------------------------------|---------------------|----------------------------------|---------------------------|------------------|-------------------------------|
| GLOBAL<br>MODEL                    | HISTORICAL<br>MODEL | POWER RATING P <sub>25°C</sub> W | RESISTANCE RANGE $\Omega$ | TOLERANCE<br>± % | CURRENT RATING (maximum)<br>A |
| SPU104                             | SPU-104             | 1.875                            | 0.0025 to 0.010           | 1                | 25                            |
| SPU1111                            | SPU-111-1           | 1                                | 0.005                     | 1                | 10                            |
| SPU114                             | SPU-114             | 1                                | 0.00167 to 0.020          | 1                | 10                            |

#### Note

Resistance tolerances available are 0.1 %, 0.25 %, 0.5 %, 1.0 %, 3.0 %, and 5.0 % depending on resistor physical design and resistance value

| TECHNICAL SPECIFICATIONS    |        |  |  |  |
|-----------------------------|--------|--|--|--|
| PARAMETER                   | UNIT   | SPU OPEN STYLE RESISTOR CHARACTERISTICS  |  |  |
| Temperature Coefficient     | ppm/°C | Typical is ± 100 (- 10 °C to + 80 °C) consult factory for tighter TCR availability |  |  |
| Resistance Range            | Ω      | Dependent upon configuration, consult factory                                      |  |  |
| Maximum Current Rating      | Α      | Dependent upon configuration, consult factory                                      |  |  |
| Operating Temperature Range | °C     | - 55 to + 275  |  |  |



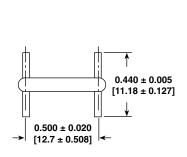
Revision: 11-Jul-13 Document Number: 30240

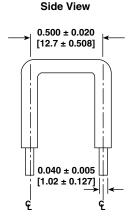


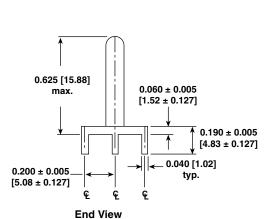
www.vishay.com

Vishay Dale

# **DIMENSIONS** in inches [millimeters] **SPU104** Top View



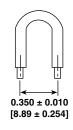


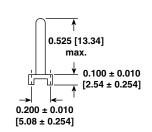


**End View** 

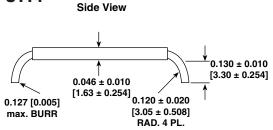
#### SPU111...1

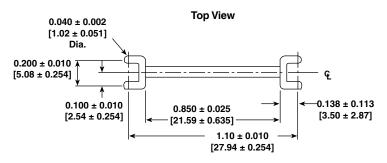
Side View











#### **MATERIAL SPECIFICATIONS**

**Element:** Copper-nickel alloy or nickel-chrome alloy, depending on resistor type and/or resistance value

Coating: None

Standard Terminals: SPU104: 100 % Sn, w/Nickel

underplate, or 60/40 Sn/Pb coated copper

Other Models: 100 % Sn, w/Nickel underplate, or 60/40

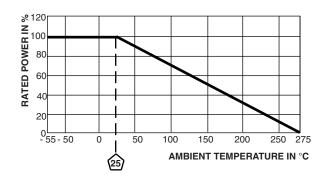
Sn/Pb coated Copperweld®

Part Marking: None

#### AMBIENT TEMPERATURE DERATING

Derating is required for ambient temperatures above 25 °C per the following graph:

#### **DERATING**





## **Legal Disclaimer Notice**

Vishay

### **Disclaimer**

ALL PRODUCT, PRODUCT SPECIFICATIONS AND DATA ARE SUBJECT TO CHANGE WITHOUT NOTICE TO IMPROVE RELIABILITY, FUNCTION OR DESIGN OR OTHERWISE.

Vishay Intertechnology, Inc., its affiliates, agents, and employees, and all persons acting on its or their behalf (collectively, "Vishay"), disclaim any and all liability for any errors, inaccuracies or incompleteness contained in any datasheet or in any other disclosure relating to any product.

Vishay makes no warranty, representation or guarantee regarding the suitability of the products for any particular purpose or the continuing production of any product. To the maximum extent permitted by applicable law, Vishay disclaims (i) any and all liability arising out of the application or use of any product, (ii) any and all liability, including without limitation special, consequential or incidental damages, and (iii) any and all implied warranties, including warranties of fitness for particular purpose, non-infringement and merchantability.

Statements regarding the suitability of products for certain types of applications are based on Vishay's knowledge of typical requirements that are often placed on Vishay products in generic applications. Such statements are not binding statements about the suitability of products for a particular application. It is the customer's responsibility to validate that a particular product with the properties described in the product specification is suitable for use in a particular application. Parameters provided in datasheets and / or specifications may vary in different applications and performance may vary over time. All operating parameters, including typical parameters, must be validated for each customer application by the customer's technical experts. Product specifications do not expand or otherwise modify Vishay's terms and conditions of purchase, including but not limited to the warranty expressed therein.

Hyperlinks included in this datasheet may direct users to third-party websites. These links are provided as a convenience and for informational purposes only. Inclusion of these hyperlinks does not constitute an endorsement or an approval by Vishay of any of the products, services or opinions of the corporation, organization or individual associated with the third-party website. Vishay disclaims any and all liability and bears no responsibility for the accuracy, legality or content of the third-party website or for that of subsequent links.

Vishay products are not designed for use in life-saving or life-sustaining applications or any application in which the failure of the Vishay product could result in personal injury or death unless specifically qualified in writing by Vishay. Customers using or selling Vishay products not expressly indicated for use in such applications do so at their own risk. Please contact authorized Vishay personnel to obtain written terms and conditions regarding products designed for such applications.

No license, express or implied, by estoppel or otherwise, to any intellectual property rights is granted by this document or by any conduct of Vishay. Product names and markings noted herein may be trademarks of their respective owners.