



# <sup>1</sup>/<sub>2</sub>" (12.7 mm) Single - Turn Wirewound Bushing Mount Type Precision Potentiometer



### **DESIGN SUPPORT TOOLS**

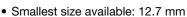
click logo to get started



QUICK REFERENCE DATA				
Sensor type	ROTATIONAL, single turn wirewound			
Output type	Output by turrets			
Market appliance	Professional			
Dimensions	<sup>1</sup> / <sub>o</sub> " (12.7 mm)			

### **FEATURES**

• Ohmic value range: 50  $\Omega$  up to 20 k $\Omega$ 



RoHS

- Mechanical stops on request
- High torque and sealed versions available
- Material categorization: for definitions of compliance please see <a href="https://www.vishav.com/doc?99912">www.vishav.com/doc?99912</a>

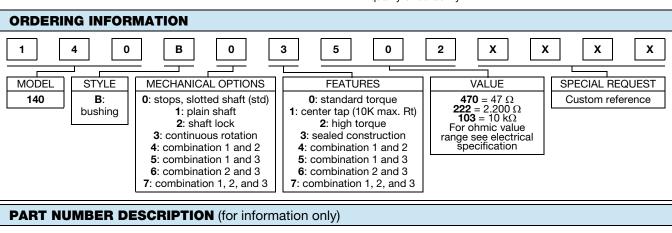
ELECTRICAL SPECIFICATIONS				
PARAMETER				
Total Resistance	50 $\Omega$ to 20 k $\Omega$			
Tolerance	± 5 %			
Absolute Minimum Resistance	Linearity x total resistance or $0.5 \Omega$ , whichever is greater			
Linearity (Independent)	± 1.0 %			
Noise	100 Ω ENR			
Power Rating	2 W at 40 °C ambient derating linearly to zero at 125 °C			
Insulation Resistance	1000 M $\Omega$ min. 500 $V_{DC}$			
Dielectric Strength	1000 V <sub>RMS</sub> , 60 Hz			
Electrical Angle	320° ± 5°			
End Voltage	Linearity x total applied voltage for total resistance above 20 $\Omega$ ; 2.0 % of total applied voltage for 20 $\Omega$ and below			

MATERIAL SPECIFICATIONS				
Shaft Stainless steel, non magnetic non-passivated				
Housing Aluminum, anodized				
Rear Lid	Molded glass filled thermoset plastic			
Terminals	Brass, gold plated			
Mounting Hardware Lockwasher Internal Tooth: Panel Nut:	Steel, nickel plated Brass, nickel plated			

ENVIRONMENTAL SPECIFICATIONS				
Vibration	20 g thru 2000 Hz			
Shock	50 <i>g</i>			
Salt Spray	96 h			
Rotational Life	500 000 shaft revolutions			
Load Life	900 h			
Temperature Range	-55 °C to +125 °C (operating)			

#### Note

 Nothing stated herein shall be construed as a guarantee of quality or durability



MODEL

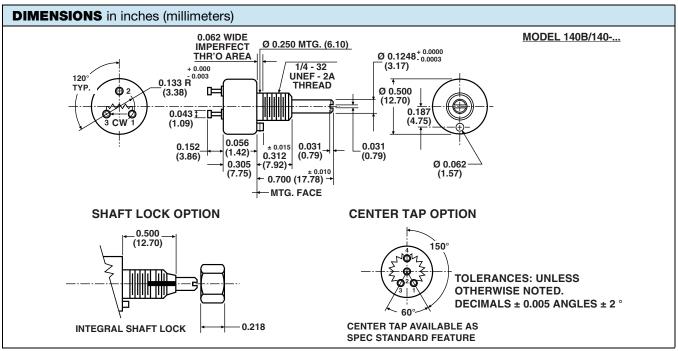
O
MECHANICAL
OPTIONS

FEATURES

OHMIC VALUE

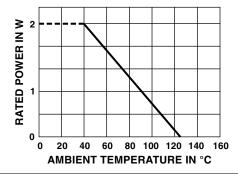
SPECIAL





MECHANICAL SPECIFICATIONS				
PARAMETER				
Rotation	330° ± 5°			
Bearing Type Torque (maximums)	SLEEVE BEARING			
Starting	0.2 oz in (14.40 g - cm)			
Running	0.2 oz in (14.40 g - cm)			
Dead Zone	Not applicable			
Weight	0.1 oz. maximum (2.84 g)			
Stop Strength	5 in - lbs (5.76 kg - cm) static			
Runouts (maximum) Shaft (TIR) Pilot Dia. (TIR) Lateral (TIR) Shaft End Play Shaft Radial Play	0.002" (0.05 cm) 0.002" (0.05 cm) 0.003" (0.08 cm) 0.006" (0.15 cm) 0.003" (0.08 cm)			

## **POWER RATING CHART**



MARKING	
Unit Identification	Units shall be marked with manufacturer's name, model number, resistance value and tolerance, circuit diagram, terminal identification, linearity and data code.  Example of a marking for a standard part: 140-1-2-103

RESISTANCE ELEMENT DATA					
STD RESISTANCE VALUES (\Omega)	RESO- LUTION (%)	OHMS PER TURN	MAXIMUM CURRENT AT 40 °C AMBIENT (mA)	MAXIMUM VOLTAGE ACROSS COIL (V)	WIRE TEMP. COEF. (ppm/°C)
50	0.542	0.271	200.0	10.0	20
100	0.431	0.431	141.0	14.1	20
200	0.361	0.722	100.0	20.0	20
500	0.312	1.56	63.2	31.6	20
1K	0.255	2.55	44.7	44.7	20
2K	0.197	3.94	31.6	63.2	20
5K	0.170	8.50	20.0	100.0	20
10K	0.147	14.7	14.1	141.0	20
20K	0.105	21.0	10.0	200.0	20



# **Legal Disclaimer Notice**

Vishay

# **Disclaimer**

ALL PRODUCT, PRODUCT SPECIFICATIONS AND DATA ARE SUBJECT TO CHANGE WITHOUT NOTICE TO IMPROVE RELIABILITY, FUNCTION OR DESIGN OR OTHERWISE.

Vishay Intertechnology, Inc., its affiliates, agents, and employees, and all persons acting on its or their behalf (collectively, "Vishay"), disclaim any and all liability for any errors, inaccuracies or incompleteness contained in any datasheet or in any other disclosure relating to any product.

Vishay makes no warranty, representation or guarantee regarding the suitability of the products for any particular purpose or the continuing production of any product. To the maximum extent permitted by applicable law, Vishay disclaims (i) any and all liability arising out of the application or use of any product, (ii) any and all liability, including without limitation special, consequential or incidental damages, and (iii) any and all implied warranties, including warranties of fitness for particular purpose, non-infringement and merchantability.

Statements regarding the suitability of products for certain types of applications are based on Vishay's knowledge of typical requirements that are often placed on Vishay products in generic applications. Such statements are not binding statements about the suitability of products for a particular application. It is the customer's responsibility to validate that a particular product with the properties described in the product specification is suitable for use in a particular application. Parameters provided in datasheets and / or specifications may vary in different applications and performance may vary over time. All operating parameters, including typical parameters, must be validated for each customer application by the customer's technical experts. Product specifications do not expand or otherwise modify Vishay's terms and conditions of purchase, including but not limited to the warranty expressed therein.

Hyperlinks included in this datasheet may direct users to third-party websites. These links are provided as a convenience and for informational purposes only. Inclusion of these hyperlinks does not constitute an endorsement or an approval by Vishay of any of the products, services or opinions of the corporation, organization or individual associated with the third-party website. Vishay disclaims any and all liability and bears no responsibility for the accuracy, legality or content of the third-party website or for that of subsequent links.

Vishay products are not designed for use in life-saving or life-sustaining applications or any application in which the failure of the Vishay product could result in personal injury or death unless specifically qualified in writing by Vishay. Customers using or selling Vishay products not expressly indicated for use in such applications do so at their own risk. Please contact authorized Vishay personnel to obtain written terms and conditions regarding products designed for such applications.

No license, express or implied, by estoppel or otherwise, to any intellectual property rights is granted by this document or by any conduct of Vishay. Product names and markings noted herein may be trademarks of their respective owners.