**Vishay Semiconductors** 



**Small Signal Schottky Diode** 



### LINKS TO ADDITIONAL RESOURCES



#### **FEATURES**

- Integrated protection ring against static discharge
- · Very low forward voltage
- Material categorization: for definitions of compliance please see www.vishay.com/doc?99912

#### **APPLICATIONS**

· Applications where a very low forward voltage is required

## **MECHANICAL DATA**

Case: DO-35 (DO-204AH)

Weight: approx. 125 mg

Cathode band color: black

#### Packaging codes/options:

TR/10K per 14" reel (52 mm tape), 50K/box TAP/10K per ammopack (52 mm tape), 50K/box

PARTS TABLE						
PART	ORDERING CODE	CIRCUIT CONFIGURATION	TYPE MARKING	REMARKS		
BAT86S	BAT86S-TR or BAT86S-TAP	Single	BAT86S	Tape and reel/ammopack		

ABSOLUTE MAXIMUM RATINGS (T <sub>amb</sub> = 25 °C, unless otherwise specified)					
PARAMETER	TEST CONDITION	SYMBOL	VALUE	UNIT	
Reverse voltage		V <sub>R</sub>	50	V	
Peak forward surge current	t <sub>p</sub> ≤ 10 ms	I <sub>FSM</sub>	5	А	
Repetitive peak forward current	$t_p \le 1 s$	I <sub>FRM</sub>	500	mA	
Forward continuous current		I <sub>F</sub>	200	mA	
Average forward current	PCB mounting, I = 4 mm; V <sub>RWM</sub> = 25 V, T <sub>amb</sub> = 50 °C	I <sub>FAV</sub>	200	mA	

<b>THERMAL CHARACTERISTICS</b> (T <sub>amb</sub> = 25 °C, unless otherwise specified)					
PARAMETER	TEST CONDITION	SYMBOL	VALUE	UNIT	
Thermal resistance junction to ambient air	$I = 4 \text{ mm}, T_L = \text{constant}$	R <sub>thJA</sub>	320	K/W	
Junction temperature		Тj	125	°C	
Storage temperature range		T <sub>stg</sub>	-65 to +150	°C	

<b>ELECTRICAL CHARACTERISTICS</b> (T <sub>amb</sub> = 25 °C, unless otherwise specified)						
PARAMETER	TEST CONDITION	SYMBOL	MIN.	TYP.	MAX.	UNIT
	I <sub>F</sub> = 0.1 mA	V <sub>F</sub>			300	mV
	I <sub>F</sub> = 1 mA	V <sub>F</sub>			380	mV
Forward voltage	I <sub>F</sub> = 10 mA	VF			450	mV
	I <sub>F</sub> = 30 mA	V <sub>F</sub>			600	mV
	I <sub>F</sub> = 100 mA	V <sub>F</sub>			900	mV
Reserve current	$V_R = 40 V$	IR			5	μA
Diode capacitance	V <sub>R</sub> = 1 V, f = 1 MHz	CD			8	pF

Rev. 2.3, 07-Nov-2024 Document Number: 85514 1 For technical questions within your region: DiodesAmericas@vishay.com, DiodesAsia@vishay.com, DiodesEurope@vishay.com THIS DOCUMENT IS SUBJECT TO CHANGE WITHOUT NOTICE. THE PRODUCTS DESCRIBED HEREIN AND THIS DOCUMENT ARE SUBJECT TO SPECIFIC DISCLAIMERS, SET FORTH AT www.vishav.com/doc?91000



BAT86S



# **Vishay Semiconductors**

## **TYPICAL CHARACTERISTICS** ( $T_{amb} = 25$ °C, unless otherwise specified)

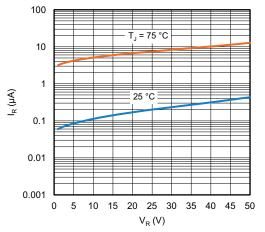


Fig. 1 - Typical Reverse Leakage Current vs. Reverse Voltage

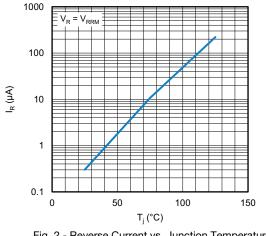
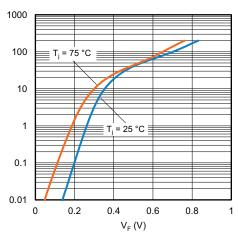


Fig. 2 - Reverse Current vs. Junction Temperature



l<sub>F</sub> (mA)

Fig. 3 - Typical Forward Current vs. Forward Voltage

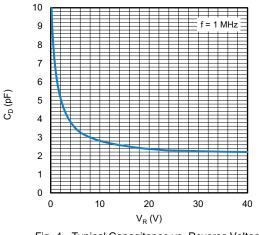
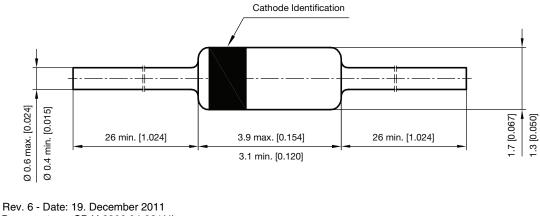


Fig. 4 - Typical Capacitance vs. Reverse Voltage

## PACKAGE DIMENSIONS in millimeters (inches): DO-35 (DO-204AH)



Document no.: SB-V-3906.04-031(4) 94 9366

Rev. 2.3, 07-Nov-2024

2

Document Number: 85514

For technical questions within your region: <u>DiodesAmericas@vishay.com</u>, <u>DiodesAsia@vishay.com</u>, <u>DiodesEurope@vishay.com</u> THIS DOCUMENT IS SUBJECT TO CHANGE WITHOUT NOTICE. THE PRODUCTS DESCRIBED HEREIN AND THIS DOCUMENT ARE SUBJECT TO SPECIFIC DISCLAIMERS, SET FORTH AT <u>www.vishay.com/doc?91000</u>



Vishay

# Disclaimer

ALL PRODUCT, PRODUCT SPECIFICATIONS AND DATA ARE SUBJECT TO CHANGE WITHOUT NOTICE TO IMPROVE RELIABILITY, FUNCTION OR DESIGN OR OTHERWISE.

Vishay Intertechnology, Inc., its affiliates, agents, and employees, and all persons acting on its or their behalf (collectively, "Vishay"), disclaim any and all liability for any errors, inaccuracies or incompleteness contained in any datasheet or in any other disclosure relating to any product.

Vishay makes no warranty, representation or guarantee regarding the suitability of the products for any particular purpose or the continuing production of any product. To the maximum extent permitted by applicable law, Vishay disclaims (i) any and all liability arising out of the application or use of any product, (ii) any and all liability, including without limitation special, consequential or incidental damages, and (iii) any and all implied warranties, including warranties of fitness for particular purpose, non-infringement and merchantability.

Statements regarding the suitability of products for certain types of applications are based on Vishay's knowledge of typical requirements that are often placed on Vishay products in generic applications. Such statements are not binding statements about the suitability of products for a particular application. It is the customer's responsibility to validate that a particular product with the properties described in the product specification is suitable for use in a particular application. Parameters provided in datasheets and / or specifications may vary in different applications and performance may vary over time. All operating parameters, including typical parameters, must be validated for each customer application by the customer's technical experts. Product specifications do not expand or otherwise modify Vishay's terms and conditions of purchase, including but not limited to the warranty expressed therein.

Hyperlinks included in this datasheet may direct users to third-party websites. These links are provided as a convenience and for informational purposes only. Inclusion of these hyperlinks does not constitute an endorsement or an approval by Vishay of any of the products, services or opinions of the corporation, organization or individual associated with the third-party website. Vishay disclaims any and all liability and bears no responsibility for the accuracy, legality or content of the third-party website or for that of subsequent links.

Vishay products are not designed for use in life-saving or life-sustaining applications or any application in which the failure of the Vishay product could result in personal injury or death unless specifically qualified in writing by Vishay. Customers using or selling Vishay products not expressly indicated for use in such applications do so at their own risk. Please contact authorized Vishay personnel to obtain written terms and conditions regarding products designed for such applications.

No license, express or implied, by estoppel or otherwise, to any intellectual property rights is granted by this document or by any conduct of Vishay. Product names and markings noted herein may be trademarks of their respective owners.

© 2025 VISHAY INTERTECHNOLOGY, INC. ALL RIGHTS RESERVED

Revision: 01-Jan-2025

1